







of the Champions



Live Web:

www.wsk.it



OK / OKN - Race Director Events' Notes




















Final Cup Rd.2-2023









THE OFFICIALS DURING THE EVENT



Chairman of the Panel - Mr. Oronzo Di Bari

<u>Technical Delegate</u> Mr. Giuseppe Nunziante

Mr. Mario Pacella

Race Director Mr. Marco Carlino

Mr. Alessandro Ferrari





OK- OKN Race Distance

Heats 13 Laps

Prefinal 16 Laps

Final 20 Laps







You must use YOUR Transponder during each session!!

(Practice, Warm up, Heats and Races)



QUALIFYING PRACTICE SESSIONS

In accordance to the timing,

1 Qualifying Practice session
is scheduled.

(06 MINUTES)

If a Driver stops in the Repairs Area or in the Servicing Park, it will be final. He/she shall not be allowed to start again.





GRID Exit



White Line is the Limit for the start out of the Grid



INFORMATION Sporting Regulation

•If a Driver starts from the Assembly Area after the intervention of a Mechanic, he will take the start from the back of the formation, irrispective of the number of the Formation Laps.




During Formation Lap

•→ No stops

 No zigzag driving behavior for warm up of tyres from the RED LINE to the Starting Area





It's forbidden to overtake from Red Line to Starting Line –Yellow Line


STARTING PROCEDURE







STARTING PROCEDURE







STARTING PROCEDURE








Only when the lights are OFF you can move out of the lines














START




Time penalty-Starting procedure

For driving out of the start corridor before the lights have been switched off:

- Penalty of 3 seconds for partly crossing the corridor
- Penalty of 10 seconds for completely fetting out of the corridor



Additional Formation Lap









REPAIR AREA IN





REPAIR AREA OUT GRID Exit



Look in the right side


NEUTRALISATION

DURING A HEAT / RACE




NEUTRALISATION DURING A HEAT / RACE






ONE SINGLE LINE BEHIND THE LEADER
SLOW SPEED
NO OVERTAKE






YELLOW FLAG IMMOBILE

1 LAP TO RESTART



GREEN FLAGOVERTAKE AFTER CROSS THE FINISH LINE

RESTART









- h) Each lap completed during the neutralisation will be counted as a racing lap.
 - i) If the race finishes during the neutralisation, the karts will take the chequered flag as usual, without being allowed to overtake.

RED FLAG


With slow speed back to the Starting Area or Servicing Parc and STOP- Follow the indications



FLAGS & INFORMATION







FRONT FAIRING

The black flag with an orange disc will not be shown to a driver if his front fairing is no longer in the correct position.

If the judge of fact reports that the front fairing on one or more karts was no longer in the correct position when the "black and white chequered flag" was waved and the kart(s) concerned crossed the finish line, a time penalty of <u>05 seconds</u> will be imposed on the driver(s) concerned. <u>This time penalty is not susceptible to appeal.</u>





NO PRIVATE ON BOARD CAMERA






UNDER INVESTIGATION

- If the driver don't respect the Sporting Regulation
- If the driver have caused a collision
- If the driver don't respect flag signalling
- -Art 2.24 –Incident General Prescriptions

The Race Control show the panel UNDER INVESTIGATION




• DURING PREFINAL & FINAL



162




OVERTAKING IS FORBIDDEN IN THIS AREA – Yellow / Green





SHOWS ONLY
ONCE
AND THE DRIVER
MUST TO THE
REPAIR
IMMEDIATELY!



162



•In the case of a "WET RACE", the choice of tyres will be left to the appreciation of the Drivers; The Race Director reserving the right to use the Black Flag if the deems that a Driver's kart is fitted with the wrong set of tyres and that the Driver is too slow and dangerous for other Drivers. The use of "SLICK" tyres is therefore mandatory in any other case.







Only for the Final, starting grid on track Kart, Driver and Mechanic



We wish you a very good weekend